

Presents

Gila Monsters

Printable Worksheet Booklet

(Print Portrait)






Fact: The Gila monster is named after the Gila River. Many Gila monsters live near the Gila River. The Gila River is in Arizona and New Mexico.

Directions:

- 1. Would you like to see the Gila River? _____
- 2. Color the Gila River blue.
- 3. Cut out the Gila monster and glue it in the desert.








Summary Gila Monster L 1

Name _____

Directions:

- 1. Cut out each box below.
- 2. Paste each box into the correct space.



This is a _____.



Gila monsters lay _____



Gila monsters are _____.






Summary Gila monster L2


Name_____

Directions:

- 1. Cut out each box below.
- 2. Paste each box into the correct space.



This is a _____



Gila monsters lay _____



Gila monsters are _____



Gila monster

eggs



Directions:

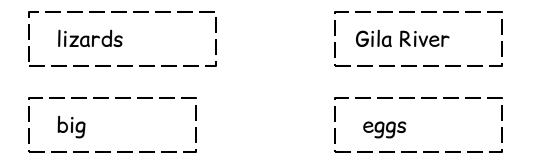
- 1. Cut out each box below.
- 2. Paste each box into the correct space.

1. Gila monsters are _____.

2. Gila monsters lay _____.

3. Gila monsters are named after the _____.


4. Gila monsters are _____ lizards.





Directions: Use the words below to write about the Gila monster.

Gila monster	big	eggs	named after
lizards	lay	Gila River	2 feet long





Fact: Gila monsters live in deserts in the Southwest. They live in Arizona and parts of California, New Mexico, Nevada and Utah.

Directions:

- 1. Color Arizona yellow.
- 2. Color California, Nevada, Utah, and New Mexico green.
- 3. Cut out the Gila monster and glue it on the colored states.







Sorting

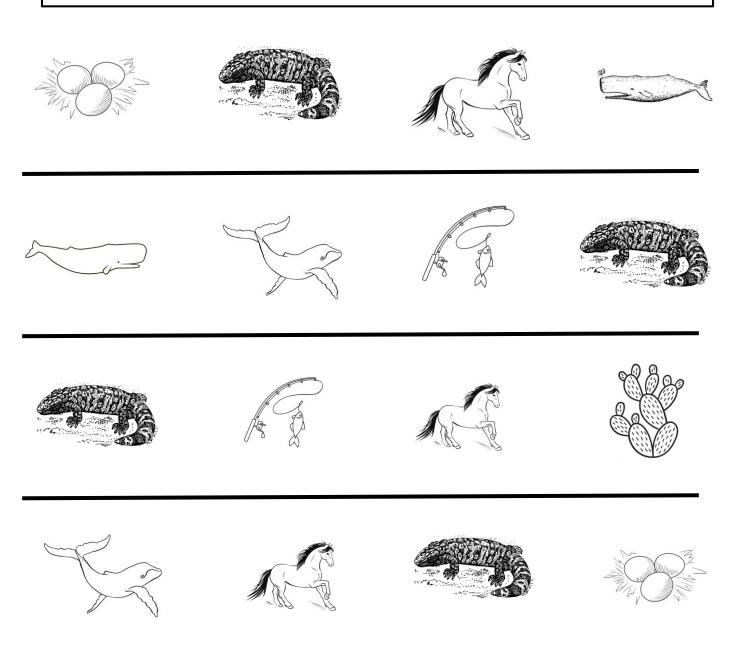
Name_

Directions:

- 1. Circle each picture of a Gila monster.
- 2. Put an "X" on each picture that is not.

Supplemental Activity:

- 1. Cut out each Gila monster.
- 2. Glue pictures of the Gila monsters on a sheet of paper.








Directions:

- 1. Circle each picture of a cactus.
- 2. Put an "X" on each picture that is not.

Supplemental Activity:

- 1. Cut out each cactus.
- 2. Glue pictures of the cactus on a sheet of paper.





Directions:


- 1. Cut out each box below.
- 2. Paste each box into the correct space.



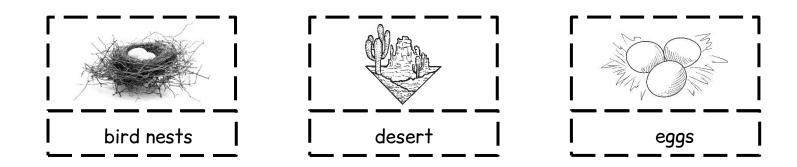
Gila monsters live in the _____



Gila monsters look for _____




Gila monsters eat _____.





Directions:

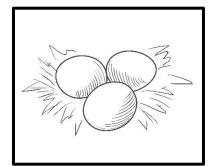
- 1. Cut out each box below.
- 2. Paste each box into the correct space.



Gila monsters live in the



Gila monsters look for _____



Gila monsters eat _____

eggs

bird nests

desert



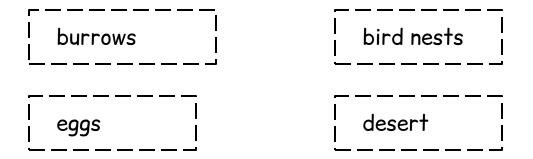
Directions:

- 1. Cut out each box below.
- 2. Paste each box into the correct space.

1. Gila monsters live in the _____.

2. Gila monsters like to hide in _____.


- 3. Gila monsters look for _____.
- 4. Gila monsters love to eat _____.





Directions: Use the words below to write about Gila monsters' habitat.

Gila monsters	desert	hide	eat	eggs
live	Southwest	burrows	climb	cholla cactus







Patterns

Name _____

Directions:

- 1. Cut out the pictures at the bottom of the page.
- 2. Glue pictures to match the pattern.



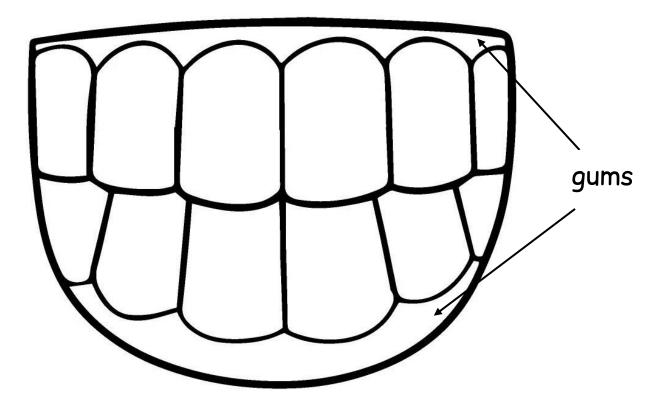




Fact: Gums are what teeth are connected to. Gums are pink.

Directions:

- 1. Point to your gums.
- 2. Color the gums pink.
- 3. Write the word "gums" on the line below.





Directions: Unscramble the words to make a sentence. The word(s) in bold is the first word(s) in the sentence.

This G	ila monster	a	is	
Gila monste	rs the	in	live	desert
Gila monste	rs for	bird	look	nests
A Gila mons	s ter's po	oisonous	bite	is



Fact: Things that are poisonous can make you very, very sick! Rattlesnakes and Gila monsters are poisonous. Never touch them. Liquids that are poisonous have a poison sign on them. Never drink or touch anything that

has a poison sign.



Directions: Answer Yes or No to the following questions.



Is this poisonous? _____



Is this poisonous? _____



Is this poisonous? _____




Is this poisonous? _____

Is this poisonous? _____





Directions: Circle the picture that matches the first picture in the row.





Directions: Use the word bank to fill in the blanks.

jaw – bones that moves the mouth	lizard – a reptile that lays egg
burrow – a hole for an animal to live in	gums – what teeth are connected to

1. What teeth are connected to are the _____.

2. A bone that moves the mouth is the _____.

3. A reptile that lays eggs is a ______.

4. A hole for an animal to live in is a _____.






Fact: Gila monsters bite. Their bite is poisonous. What would you do if you saw a Gila monster?

Directions:

1. Fill in the blank with your opinion.

2. Why did you pick that reason?





Directions:

- 1. Cut out each box below.
- 2. Paste each box into the correct space.



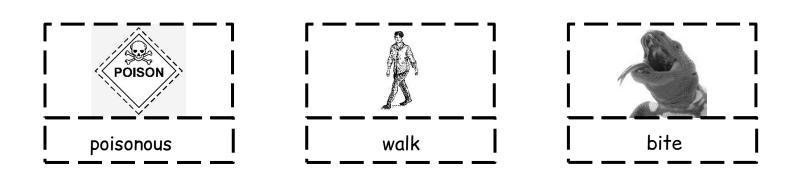
Gila monsters _____



Their bite is _____



People should _____ away.





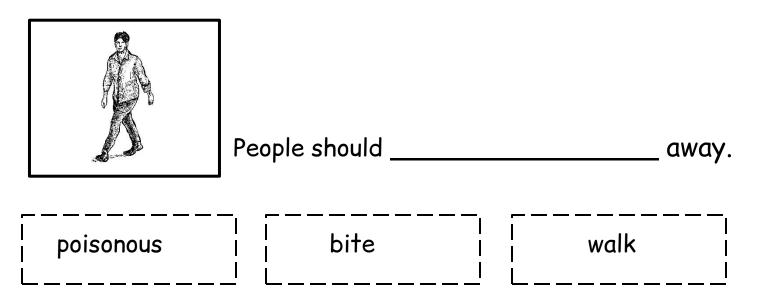
Directions:

- 1. Cut out each box below.
- 2. Paste each box into the correct space.



POISON





Gila monsters _____



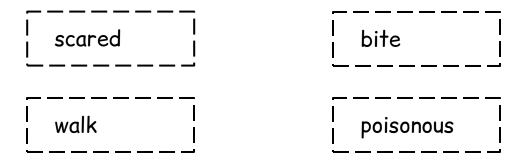


Directions:

- 1. Cut out each box below.
- 2. Paste each box into the correct space.
- 1. Gila monsters make a hissing sound when they are

2. Gila monsters _____.

- 3. Their bite is _____.
- 3. If you see a Gila monster, _____ away.





Directions: Use the words below to write about Gila monsters' bite.

Gila monsters	poisonous	scared	make	away	
bite	hissing	see	sound	walk	





Book Exam

Name _____

Directions: After the first question is answered, use your **main idea cards** to answer the additional questions.

What do you	know about Gila monsters	?

What are big lizards? ______.

Where do Gila monsters live? _____.

Where do Gila monsters like to hide? _____.

What do Gila monsters love to eat? _____.

What does a Gila monster do that is poisonous? _____.

.

What should people do when they see a Gila monster?



Directions: Use the words in the Word Bank to fill in the blank.

lizards	jaw	River
bite	desert	

1. Gila monsters are named after the Gila . (Page	ila (Page 2)
---	--------------

- 2. Gila monsters are big ______. (Page 3)
- 3. Gila monsters live in the ______ in the Southwest. (Page 4)

4. Gila monsters _____. (Page 8)


5. Gila monsters close their ______ tight when they bite. (Page 9)






Directions:

- 1. Fill in the blanks with the word in bold.
- 2. Rewrite the sentence.




This is a **Gila monster**.

This is a ______.



This is a lizard egg.

This is a _____.



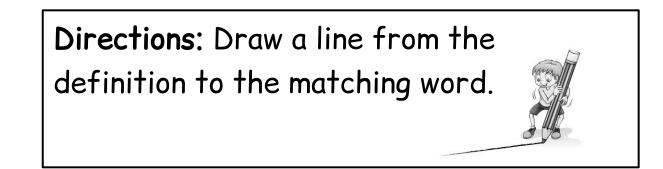
This is a **cactus**.

This is a _____.



Vocabulary L3 Assessment

Name _____



what teeth are connected to

burrow

a reptile that lays eggs

gums

a hole for an animal to live in


lizard

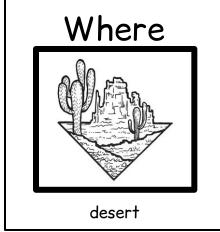
jaw


bones that move the mouth




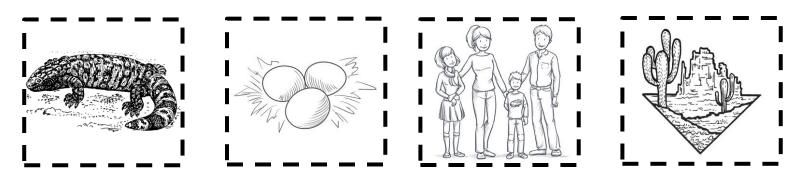
Directions: Glue the picture card into the correct box.







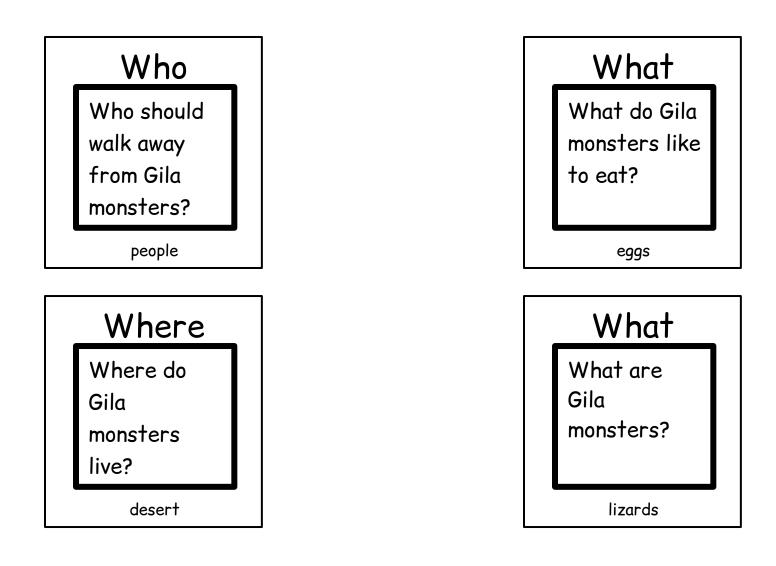


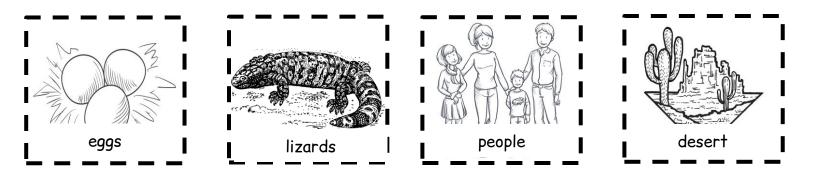




Name

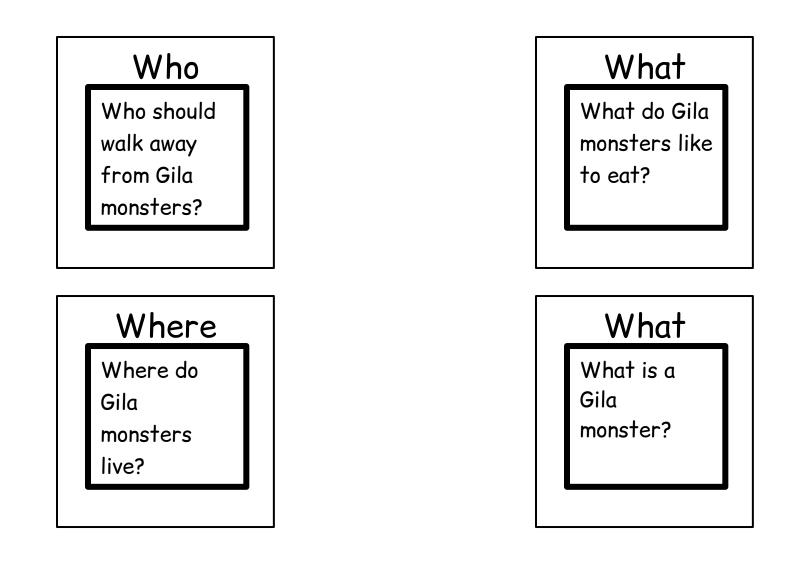
Directions: Glue the picture card into the correct box.

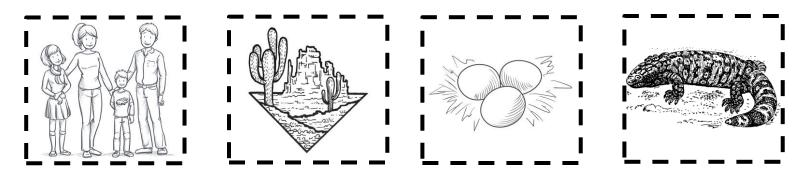






Directions: Glue the picture card into the correct box.







Directions: Use the words in the text box to answer the questions below.

		When – time or date		What – a thing		
		Where – a place		Who – a person or people		
	eggs	people	desert	lizard		
Whe	at is a Gila I	monster?		·		
Where do Gila monsters live?						
What do Gila monsters like to eat?						
Whe	Who should walk away from Gila monsters?					



Yes/No

Name _____

Directions: Answer Yes or No to the following questions.



Are Gila monsters lizards? _____



Do Gila monsters eat cactus? _____



Do Gila monsters bite? _____



Should people touch Gila monsters? _____



Is the Gila monster's bite poisonous? _____



Directions: Use the Main Idea cards to write one fact about Gila monsters on each line.

